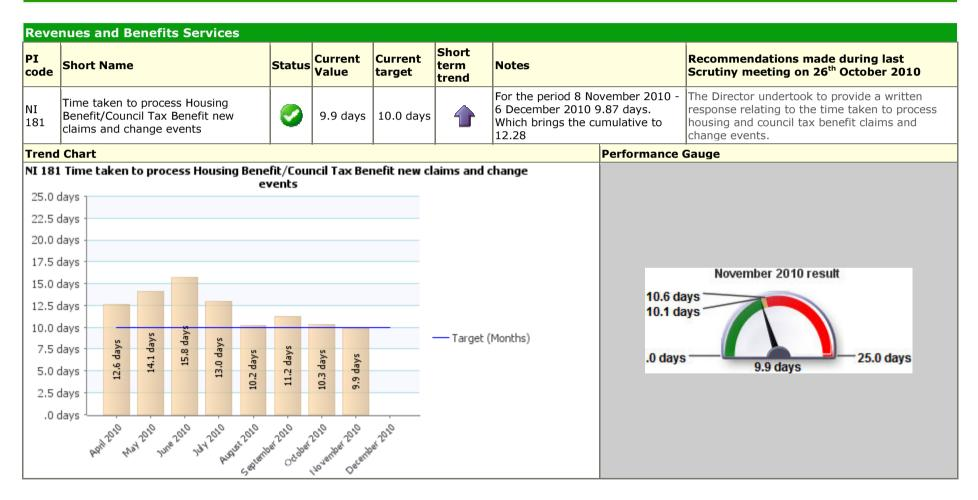
# **Community Scrutiny Corporate Healthcheck September to November 2010/11**

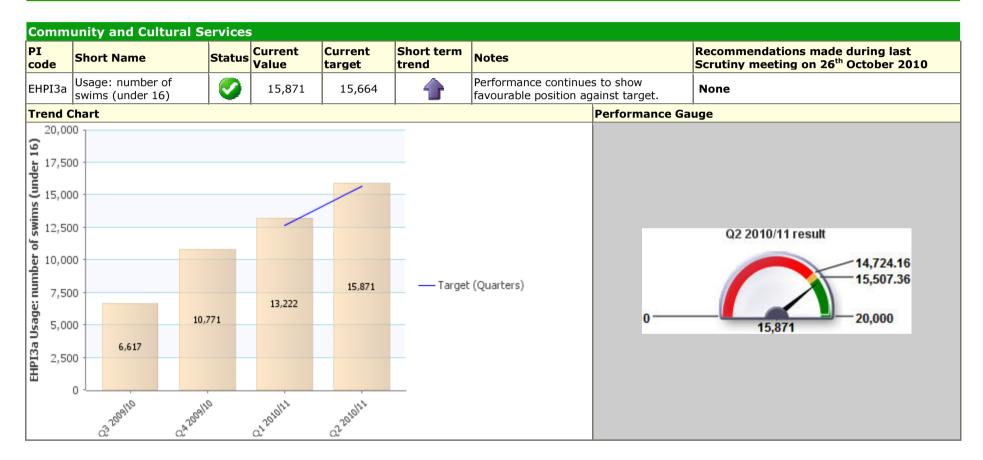


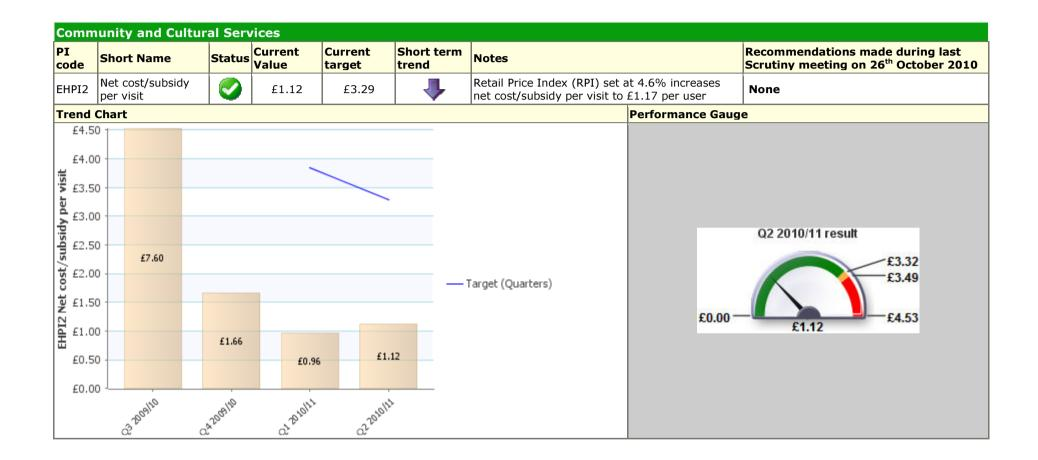
	PI Status		Long Term Trends	Short Term Trends		
	Alert	1	Improving	1	Improving	
	Warning	-	No Change	-	No Change	
<ul> <li>Image: Construction</li> </ul>	ОК	-	Getting Worse	•	Getting Worse	
?	Unknown					
2	Data Only					

#### Traffic Light Green Description Fit for purpose, services fit for you

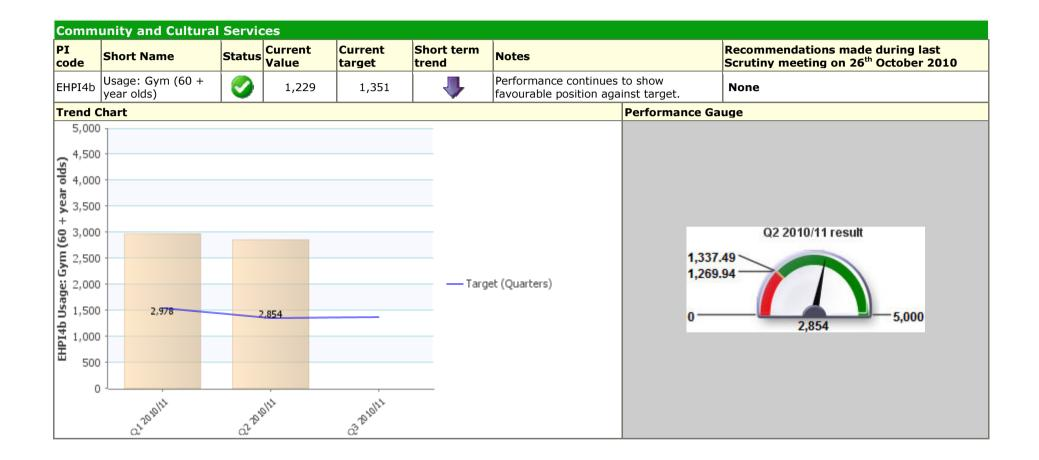


# Traffic Light Green Description Leading the way, working together





PI code	Short Name	Status	Current Value	Current target	Short term trend	Notes		Recommendations made during last Scrutiny meeting on 26 <sup>th</sup> October 2010
HPI4a	Usage: Gym (16 – under 60 year olds)	under 📀 40,744 13,935 🐺 Performance continues to show favourable position against target.			None			
rend C	Chart						Performance Ga	nuge
EHDI4a Osade: Cym (16 - under 60 year olds) 55,000 45,000 40,000 35,000 25,000 25,000 10,000 5,000 5,000	00 00 00 00 00 00 00 00 49,093 00 00 00 00 00 00 00 00 00 00 00 00 00	40,74		22810111	Target (	(Quarters)	13,795. 13,098. 0	

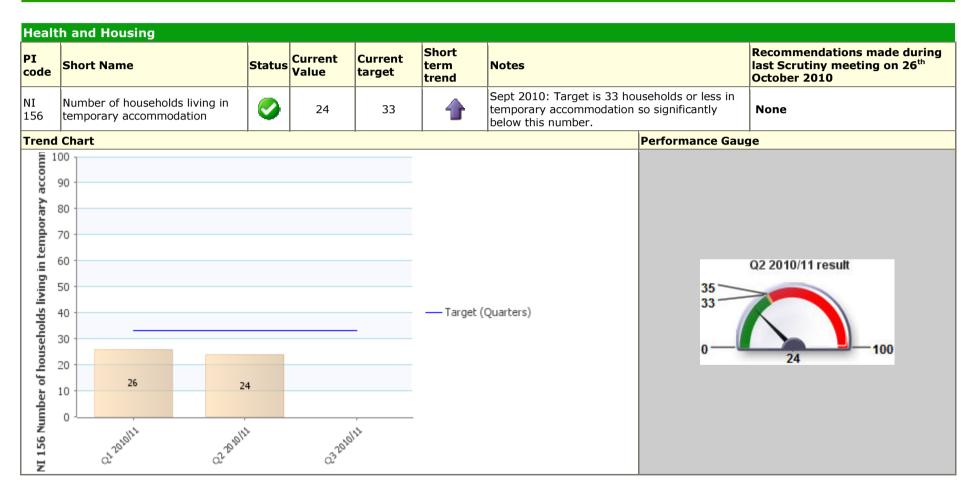


Comm	unity and Cultural Service	es						
PI code	Short Name	Status	Current Value	Current target	Short term trend	Notes		Recommendations made during last Scrutiny meeting on 26 <sup>th</sup> October 2010
EHPI3b	Usago, number of swime (16	Usage: number of swims (16   🦱   20,120   21,226			-	Performance continu favourable position a		None
Trend (	Chart						Performance G	auge
EHPI3b Usage: number of swims (16 – under 60 year 32,000 12,000 12,000 12,000 12,000 12,000 12,000 12,000 12,000	00 00 00 00 00 42,591 00 29 00 29	9,120	C2 2 101		— Target (Qua	arters)	21,023. 19,961. 0	

Comn	unity and Cultura	al Serv	ices					
PI code	Short Name	Status	Current Value	Current target	Short term trend	Notes	Recommendations made during last Scrutiny meeting on 26 <sup>th</sup> October 2010	
EHPI3c	Usage: number of swims (60 year old +)	0	6,784	5,583	4	Continues to show favourable position the removal of the government free 60+. Performance continues to exce	None	
Trend	Chart			•		F	Performance Gauge	8
EHPI3c Usage: number of swims (60 year old +) 12,2 12,2 12,2 12,2 12,2 12,2 12,2 12,2	00 00 00 00 00 8,063		6,784	C2 2 2 101		— Target (Quarters)	Q2 5,527.17 5,248.02 0	2010/11 result 6,784 – 20,000

### Traffic Light Green

Description Promoting prosperity & well being providing access & opportunities

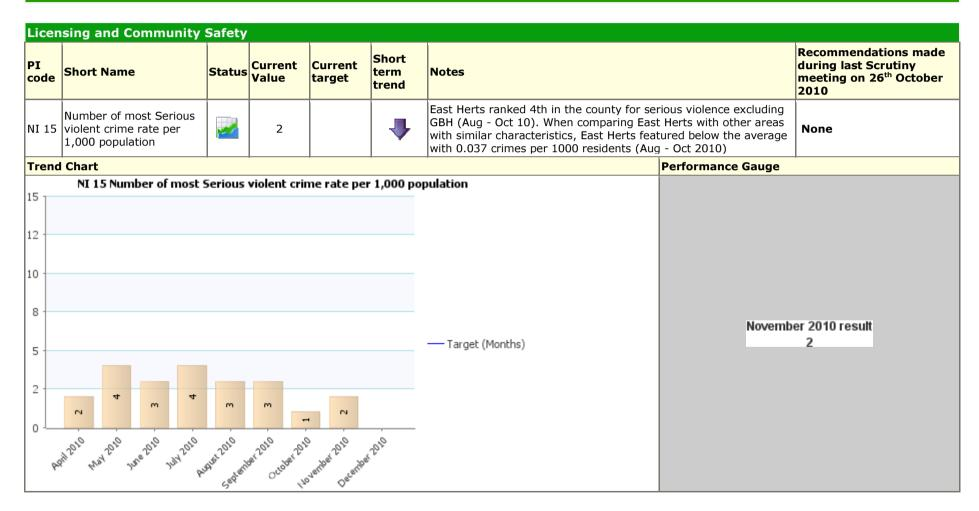


code	e Short Name		Current Value	Current target	Short term trend	Notes	Recommendations made during last Scrutiny meeting on 26 <sup>th</sup> October 2010
PI213	Preventing Homelessness - number of households where homelessness prevented	0	51	37.5		Performance o target.	on None
end Cl	hart					Perf	ormance Gauge
<b>5</b> 00	1						
<b>9</b> 450							
450 400 350 300							
350	1						
300							Q2 2010/11 result
250	1						
200 150	1		T	arget (Quarte	ers)		37.13
1 120	1						35.25
Se 100							109 555
50							
renting Homelessness 0 00 00 00							
H Du	C1290111 02.290111	0.32010/11					

PI code	Short Name	Status		Curre targe	ent +	Short term trend	Notes	Recommendations made during last Scrutiny meeting on 26 <sup>th</sup> October 2010				
EHPI129	Response time to ASB complaints made to EHC.	0	100.00 %	100.0	00 %	-	which had a response within the m	There was only x3 ASB complaints made directly to EHC all of which had a response within the minimum 48 hours (lower than previous months due to EHC ASB Officer being on leave for 8 days in the month)				
Trend C	hart							Performance Gauge				
	EHPI129 Respo	onse tin	ne to ASB c	ompla	ints n	nade to El	IC.					
100.00 %			/									
90.00 %												
80.00 %	, -											
70.00 %												
60.00 %								Novem	ber 2010 result			
50.00 %				100.00 %	100.00 %							
				100.	100.1							
40.00 %							— Target (Months)		94.00 %			
30.00 %								0.00 %	99.00 %			
20.00 %	,							1	00.00 %			
10.00 %												
0.00 %	<u> </u>											
	APA 22 AND AND THE TOP AND THE PARTY OF THE	AV2010 AURIEL	aptentier 2010	el 2010	Decen	per 210						

## Traffic Light Data Only

Description Promoting prosperity & well being providing access & opportunities



Licen	ising a	nd Co	mmu	nity S	afety							
PI code	Short I	Name			Status	Curr Valu	ent e	Current target	Short term trend	Notes		Recommendations made during last Scrutiny meeting on 26 <sup>th</sup> October 2010
NI 16	Numbe acquisit 1,000 p	tive cri	me rat	e per		1	17			East Herts is 4th in the county for seric (Aug - Oct 2010). When comparing East similar areas, the district is 10th (out of per 1000 residents (Aug - Oct 2010)	st Herts with other	None
Trend	l Chart								-		Performance Gauge	
200 175 150 125 100 75 50 25 0	- 91	137	103			113	06	rate per	1,000 pop	Target (Months)	Noven	iber 2010 result 117

Licen	sing and Community Saf	ety						
PI code	Short Name	Status	Current Value	Current target	Short term trend	Notes		Recommendations made during last Scrutiny meeting on 26 <sup>th</sup> October 2010
NI 20	Number of Assault with injury crime rate offences per 1,000 population		36			East Herts was 3rd in the county for as injury (1 Aug - 31 Oct 2010). When co similar areas, East Herts is below the a crimes per 1000 residents (Aug - Oct 2	mpared to other average with 0.729	None
Trend	Chart						Performance Gauge	
100 90 80 70 60 50 40 30 20 10	NI 20 Number of Assault with in	1.	5 5	SE Contraction de la contracti		ulation Farget (Months)	Noven	iber 2010 result 36

PI code	Short Name	Status	Current Value	Current target	Short term trend	Notes		Recommendations made during last Scrutiny meeting on 26 <sup>th</sup> October 2010
EHPI130	Number of council endorsed community safety projects that receive positive publicity.		0.00 days		♣	There have been no pla partnership supported a month, and therefore no	activities this	None
Trend C	hart	•	•	•	•	-	Performance	Gauge
EHPI130	Number of council endorsed community publicity.		projects th	at receive p	ositive			
10 days								
9 days -								
8 days -								
7 days -								
6 days -								
5 days								November 2010 result
4 days				T	L (M1)			0 days
3 days -				- Targe	t (Months)			
2 days								
1 days		γs						
0 days	· · · · · ·	1	sye	_				
	April 210 MAY 210 June 2010 Jay 2010 April 2010 Cable	2010 Hender 2	and a campar 2010					

#### **Traffic Light** Data Only **Description** Shaping now, shaping the future

